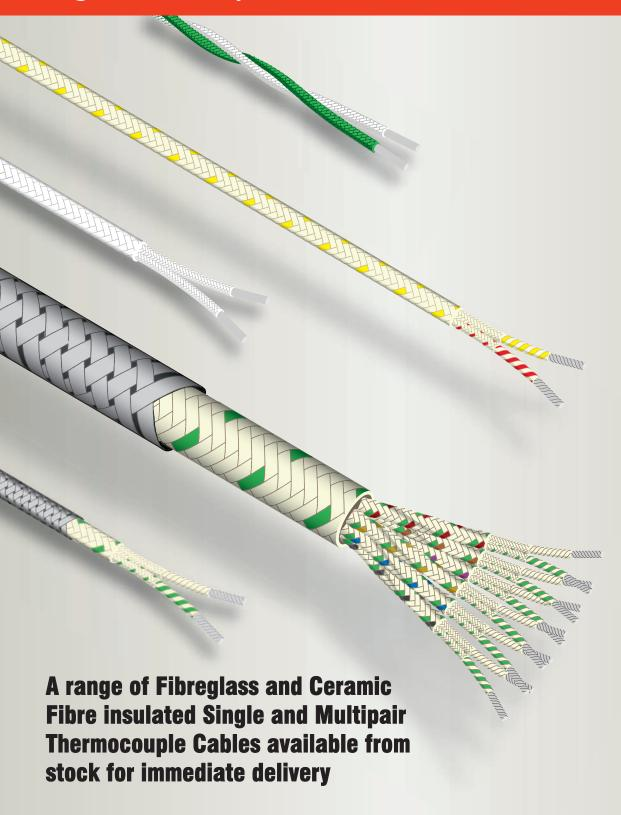


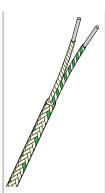
Fibreglass and Ceramic Fibre Insulated Thermocouple Cables - Single and Multipairs



# Fibreglass Insulated Single Pair Thermocouple Cable

## Fibreglass Insulated Flat Twin Cables for use up to +480°C or +800°C

- Excellent for high temperature applications up to 480°C we also offer High Temperature Fibreglass (800°C) and Ceramic Fibre (1200°C)
- Suitable for use at normal air ambient temperatures where there is a possibility of a hot spot which might damage lower rated cables such as PVC or PFA
- Flat twin construction with either solid or stranded conductors in a range of sizes.
   Ideal for general purpose high temperature applications
- For Fibreglass Multipairs see page 6



#### Basic Fibreglass Flat Twin

One pair of **solid** conductors. Cores double glass fibre lapped and varnished. Pair laid flat, glass fibre braided overall and varnished.



Fibreglass Flat Twin
One pair of solid conductors.

Cores double glass fibre lapped, braided and varnished. Pair laid flat, glass fibre braided overall and varnished.



Fibreglass Flat Twin

One pair of **stranded** conductors. Cores double glass fibre lapped, braided and varnished. Pair laid flat, glass fibre braided and varnished.

High Temperature

High Temperature Fibreglass Flat Twin

One pair of **solid** conductors.
Cores double HT glass fibre lapped, braided and varnished.
Pair laid flat, glass fibre braided and varnished.

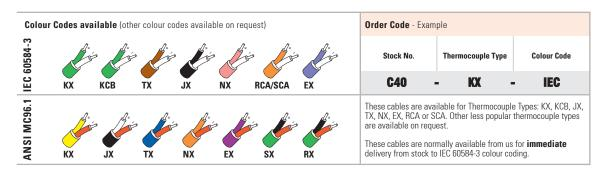
C76	C77	C70
	Solid	
1/0.5	1/0.8	1/1.29
0.2	0.5	1.3
24	20	16
High T	emp. Fibr	eglass
	1	
	Lad Flat	
	No	
High T	emp. Fibr	eglass
	+800	
	_	
	Yes	
	Fair	
	None	
1	2	4
	_	
	_	
2x3	2x3	4x6

Above 180°C the integrity of the cable is maintained to the upper insulation rating limit provided the cable is not flexed particularly when cold.

		Stock Number	C05	C09	C10	C20	C30	C40	C50	C51	C52	C53	
S	Conductor Style	So	Solid			Stranded							
TOR	No. of Strands / S	trand Diameter (mm)	1/0.2	1/0.3	1/0.3	1/0.5	1/0.8	7/0.2	13/0.2	23/0.2	32/0.2	40/0.2	
.30	Total Area (mm²)		0.03	0.07	0.07	0.2	0.5	0.22	0.44	0.75	1.0	1.3	
CONDUCTORS	Total AWG (S = S	tranded)	32	28	28	24	20	24S	21S	18S	17S	16S	
ၓ	Insulation		Fibre	glass	ı	ibreglas	s		F	ibreglas	SS		
S	Number of Pairs			1		1				1			
AIRS	Laid Flat or Twist	Laid Flat or Twisted		Laid Flat			Laid Flat			Laid Flat			
Δ'	Screen		N	lo	No			No					
	Insulation		Fibre	Fibreglass			Fibreglass						
	Insulation	Continuous	+480		+480			+480					
	Rating (°C)	Short Term	+5	540	+540			+540					
_	Colour Coding		Ye	es	Yes			Yes					
OVERALL		Abrasion Resistance		Fair			Fair			Fair			
VEF	Physical Properties	Moisture Resistance	None		None			None					
0		Typical Weight (Kg/100m) (excluding reel)	1	1	1	1	2	1	2	3	4	4	
	Diameter under Armour (mm)		_		_			_					
	Diameter over Ar	mour (mm)	_	_	_			_					
	Overall Diameter	† (mm)	1x2	1x2	1x2	2x3	2x3	2x3	2x3	3x4	3x4	4x5	
		Notes	Above 180°C	the integrity of	the cable i	e maintain	nd to the u	nnar incı	lation rat	tina limit	nrovidad	tho	

Notes

Above 180°C the integrity of the cable is maintained to the upper insulation rating limit provided the cable is not flexed particularly when cold.



<sup>†</sup> These values are nominal and if critical to your application, please request a physical check.

# Fibreglass Insulated Single Pair Thermocouple Cable

## Fibreglass Insulated Twisted Cables for use up to +480°C or +800°C

- Excellent for high temperature applications up to 480°C we also offer High Temperature Fibreglass (800°C) and Ceramic Fibre (1200°C)
- Suitable for use at normal air ambient temperatures where there is a possibility of a hot spot which might damage lower rated cables such as PVC or PFA
- Twisted construction with either solid or stranded conductors in a range of sizes. Ideal for general purpose high temperature applications or simple
- For Fibreglass Multip



**Fibreglass Twisted Pair** One pair of stranded conductors. Cores ided

Stock Number	C37	C38
pairs see page 6		
le thermocouple sensors	double glass fibre lap varnished. Pair twiste overall and varnished	d, glass fibre braid
: . • :	one pair or suanucu	

		Stock Number	C37	C38			
s	Conductor Style	1	Stranded				
CONDUCTORS	No. of Strands /	Strand Diameter (mm)	7/0.2	13/0.2			
	Total Area (mm	<sup>2</sup> )	0.22 0.44				
	Total AWG (S =	Stranded)	24S 21S				
	Insulation		Fibre	glass			
s	Number of Pairs	S	1				
PAIRS	Laid Flat or Twi	sted	Twis	ted			
Δ.	Screen		N	0			
	Insulation		Fibreglass				
	Insulation	Continuous	+480				
	Rating (°C)	Short Term	540				
_	Colour Coding		Yes				
OVERALL		Abrasion Resistance	Fair				
)VE	Physical Properties	Moisture Resistance	None				
_		Typical Weight (Kg/100m) (excluding reel)	1	2			
	Diameter under	Armour (mm)	_				
	Diameter over A	Armour (mm)	_				
	Overall Diamete	er <sup>†</sup> (mm)	3	4			

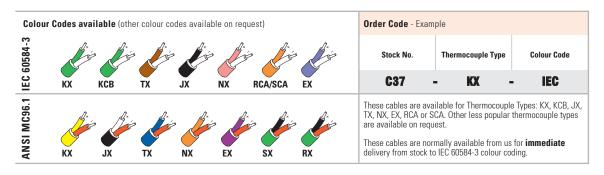
maintained to the upper insulation rating limit provided the cable is not flexed particularly when cold.

## **Twisted Pair**

One pair of solid conductors. Each conductor HT glass fibre braided. Pair varnished and twisted.

C27
Solid
1/0.71
0.4
21
High Temperature Fibreglass
1
Twisted
No
+800
<u> </u>
Yes
Fair
None
1
_
_
3
ects electromagnetic interference.

maintained to the upper insulation rating limit provided the cable is not flexed particularly when cold.



**High Temperature Fibreglass Insulated** 

These values are nominal and if critical to your application, please request a physical check.

# Fibreglass Insulated Single Pair Thermocouple Cable

## Stainless Steel Braided Fibreglass Insulated Flat Twin Cables for use up to +480°C or +800°C

- Excellent for high temperature applications up to 480°C we also offer High Temperature Fibreglass (800°C) and Ceramic Fibre (1200°C)
- Suitable for use at normal air ambient temperatures where there is a possibility of a hot spot which might damage lower rated cables such as PVC or PFA
- Stainless Steel braided for mechanical protection
- For Fibreglass Multipairs see page 6



#### Fibreglass Flat Twin with Stainless Steel Braid

One pair of **stranded** conductors. Cores double glass fibre lapped, braided and varnished. Pair laid flat, glass fibre braided and varnished. Stainless steel wire braided overall.



#### High Temperature Fibreglass Flat Twin with Stainless Steel Braid

One pair of **solid** conductors. Cores double HT glass fibre lapped, braided and varnished. Pair laid flat, HT glass fibre braided & varnished. Stainless steel wire braided overall

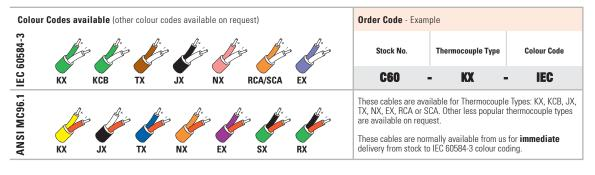


#### High Temperature Fibreglass Flat Twin with Stainless Steel Braid

One pair of **stranded** conductors. Cores double HT glass fibre lapped, braided and varnished. Pair laid flat, HT glass fibre braided & varnished. Stainless steel wire braided overall.

			braided overall.		braided overall.							
		Stock Number	C60	C65	C66	C67	C68	C78	<b>C79</b>	C71	C80	
S	Conductor Style		Stranded						Solid		Stranded	
CONDUCTORS	No. of Strands / Strand Diameter (mm)		7/0.2	13/0.2	23/0.2	32/0.2	40/0.2	1/0.5	1/0.8	1/1.29	13/0.2	
Onc.	Total Area (mm²)		0.22	0.44	0.75	1.0	1.3	0.2	0.5	1.3	0.44	
ONI	Total AWG (S = S	tranded)	24S	21S	18S	17S	16S	24	20	16	21S	
ပ်	Insulation		Fibreglass				High Ten	nperature F	ibreglass	High Temperature Fibreglass		
S	Number of Pairs				1				1		1	
PAIRS	Laid Flat or Twist	ed		Laid Flat Laid Flat							Laid Flat	
Ъ	Screen*		Yes					Yes			Yes	
	Insulation		Fibreglass					High Temperature Fibreglass			High Temperature Fibreglass	
	Insulation	Insulation Continuous			+480						+800	
	Rating (°C)	Short Term	+540					_			_	
_	Colour Coding		Yes					Yes			Yes	
OVERALL		Abrasion Resistance	Good					Good			Good	
VE	Physical Properties	Moisture Resistance			None				None		None	
0		Typical Weight (Kg/100m) (excluding reel)	2	3	4	5	5	2	3	5	2	
	Diameter under Armour (mm)		_					_			_	
	Diameter over Ar	mour (mm)	_					_			_	
	Overall Diameter	3x4	3x4	4x5	4x5	4x6	3x4	3x4	5x7	3x4		
	Notes			0°C the integinsulation raparticularly	ating limit p			maintained to	o the upper ins d the cable is r	of the cable is sulation rating not flexed	Above 180°C the integrity of the cable is maintained to the upper insulation rating limit provided the cable is not flexed particularly when cold.	

Where cables incorporate a metal braid, the braid can be used as a screen.



These values are nominal and if critical to your application, please request a physical check.

# **Ceramic Fibre Single Pair Thermocouple Cable**

## Ceramic Fibre Insulated Flat Twin Cables for use up to +1200°C

- Ceramic fibre is excellent for very high temperature applications up to 1200°C
- Suitable for use at high air ambient temperatures where fibreglass cables are not suitable
- Flat twin construction and Inconel 600 braided versions available



Ceramic Fibre Flat Twin
One pair of solid conductors. Cores
ceramic fibre braided. Pair laid
flat, ceramic fibre braided overall.



Ceramic Fibre Flat Twin with Inconel 600 Braid
One pair of solid conductors. Cores ceramic fibre braided. Pair laid flat, ceramic fibre braided overall. Inconel 600 braid overall.

		Stock Number	D20	D22	
တ	Conductor Style		Solid	Solid	
CONDUCTORS	No. of Strands / S	trand Diameter (mm)	1/0.8	1/0.8	
) O	Total Area (mm²)		0.5	0.5	
	Total AWG (S = S	tranded)	20	20	
ಶ	Insulation		Ceramic Fibre	Ceramic Fibre	
20	Number of Pairs		1	1	
PAIRS	Laid Flat or Twist	ted	Laid Flat	Laid Flat	
2	Screen		No	Yes	
	Insulation		Ceramic Fibre	Ceramic Fibre	
	Insulation Continuous		-185 to +1200	-185 to +1200	
	Rating (°C)	Short Term	_	_	
	Colour Coding		No	No	
Z AL		Abrasion Resistance		Fair	
	Physical Properties	Moisture Resistance	None	None	
0	,	Typical Weight (Kg/100m) (excluding reel)	2	3	
	Diameter under A	Armour (mm)	_	_	
	Diameter over Ar	mour (mm)	_	_	
	Overall Diameter	† (mm)	2x3	3x4	


<sup>†</sup> These values are nominal and if critical to your application, please request a physical check.

Order Code - Example	
Stock No.	Thermocouple Type
D20	- кх
These cables are available for TI TX, NX, EX, RCA or SCA. Other la are available on request.	hermocouple Types: KX, KCB, JX, ess popular thermocouple types

# Fibreglass Insulated Multipair Thermocouple Cable

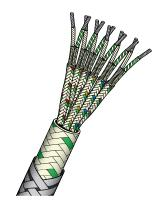
## Fibreglass Insulated Multipair Cables for use up to +480°C

- Excellent for high temperature applications up to 480°C
- Suitable for use at normal air ambient temperatures where there is a possibility of a hot spot which might damage lower rated cables such as PVC or PFA
- By using multipair, the problem of having many unwieldy single pair cables is
- Available with and without stainless steel braid in the more popular conductor combinations



#### Fibreglass Multipair

Multipairs of stranded 14/0.2mm diameter conductors double glass fibre lapped, braided and varnished. Pairs twisted, glass fibre braided and varnished, bunched, braided and varnished

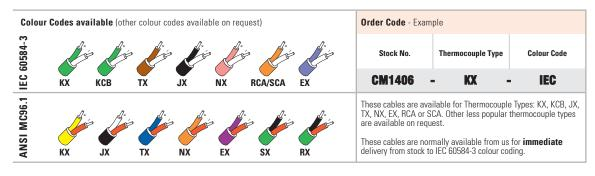


Fibreglass Multipair with Stainless Steel Braid

Multipairs of stranded 14/0.2mm diameter conductors double glass fibre lapped, braided and varnished. Pairs twisted, glass fibre braided and varnished, bunched, braided and varnished with overall stainless steel braid.

		Stock Number	CM1402	CM1403	CM1406	CM1412	CM1402/SSB	CM1403/SSB	CM1406/SSB	CM1412/SSB				
CONDUCTORS	Conductor Style			Stra	nded			Stra	nded					
	No. of Strands /	Strand Diameter (mm)	14/0.2	14/0.2	14/0.2	14/0.2	14/0.2	14/0.2	14/0.2	14/0.2				
.30	Total Area (mm²	·)	0.44	0.44	0.44	0.44	0.44	0.44	0.44	0.44				
ON C	Total AWG (S =	Stranded)	21S	21S	21S	21S	21S	21S	21S	21S				
2	Insulation			Fibre	glass			Fibre	glass					
S	Number of Pairs		2	3	6	12	2	3	6	12				
PAIRS	Laid Flat or Twis	sted	Twisted					Twi	sted					
4	Screen*			N	lo		Yes							
	Insulation			Fibre	glass		Fibreglass							
	Insulation	Continuous		+4	180		+480							
	Rating (°C)	Short Term	+540				+540							
	Colour Coding			Y	es		Yes							
=	Screen*			N	lo		Yes							
OVERALL		Abrasion Resistance		Fa	air		Good							
0	Physical Properties	Moisture Resistance		No	ne			No	ne					
		Typical Weight (Kg/100m) (excluding reel)	6	9	14	22	8	12	18	27				
	Diameter under	Armour (mm)		_	_			_	_					
	Diameter over A	rmour (mm)		_	_			-	_					
	Overall Diamete	r <sup>†</sup> (mm)	4	6	9	14	6	8	11	16				
		B1 4			2000 11 11		a the integrity of the coble is maintained to the upper insulation rating limit provided							

Impregnation retained up to 180°C. Above this temperature the integrity of the cable is maintained to the upper insulation rating limit provided the cable is not flexed particularly when cold.



Where cables incorporate a metal braid, the braid can be used as a screen. These values are nominal and if critical to your application, please request a physical check.

# **Notes**



PO Box 130 Uxbridge UB8 2YS United Kingdom Tel: 01895 252222

International: +44 1895 252222

Email: info@tc.co.uk Web: www.tc.co.uk

© TC Ltd. Issue Number: 0424